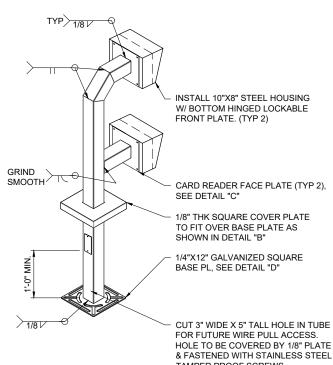
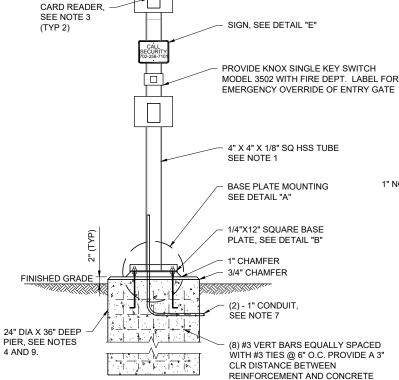


ELEVATION VIEW



CUT 3" WIDE X 5" TALL HOLE IN TUBE HOLE TO BE COVERED BY 1/8" PLATE TAMPER PROOF SCREWS.



EDGE. REINFORCEMENT STEEL SHALL CONFORM TO SPEC 03 21 00

- STEEL TUBE TO BE INSTALLED CENTERED WITHIN CONCRETE FOOTING/PAD.
- SPECIFICATIONS. COLOR TO BE DETERMINED BY OWNER. CARD READER TO BE INSTALLED BY OWNER. CONTRACTOR TO PROVIDE AND

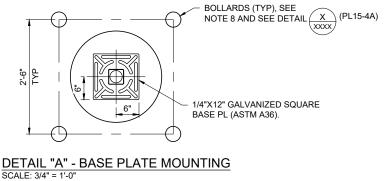
ALL METAL SURFACES SHALL BE DEBURRED AND COATED IN ACCORDANCE WITH

- INSTALL SUPPORT STAND/TUBE, PROVIDE CONDUIT AND INSTALL CABLE FROM SECURITY CABINET TO CARD READER WITH ADDITIONAL 15 FEET OF CABLE COILED INSIDE STAND/TUBE.
- CONTRACTOR TO FORM CONCRETE FOOTING WITH SONOTUBE AND REMOVE PRIOR TO BACK PLATE INSTALLATION. TOP OF CONCRETE FOOTING TO BE 2" ABOVE THE HIGHEST ADJACENT GRADE.
- ALL WELDS ARE TO BE 1/8" CONTINUOUS FILLET WELDS UNLESS NOTED OTHERWISE, BUTT WELDED SECTIONS ARE NOT ALLOWED, EACH SECTION OF TUBE MUST BE FROM CONTINUOUS STOCK. ALL WELDS TO BE GROUND SMOOTH
- ASSEMBLY TO BE FULLY SHOP WELDED AND COATED PER SPECIFICATIONS PRIOR TO SITE DELIVERY AND INSTALLATION. NO FIELD WELDING ALLOWED.
- (2) 1-INCH CONDUITS TO BE PLACED AS TWO SEPARATE ADJACENT CONDUITS.
- FINAL LOCATION OF PEDESTAL AND BOLLARDS TO BE DETERMINED BY OWNER.
- FOOTING SHALL CONFORM WITH SPEC 03 30 00. BACK FILL AROUND FOOTING SHALL CONFORM TO THE GENERAL STRUCTURAL NOTES.

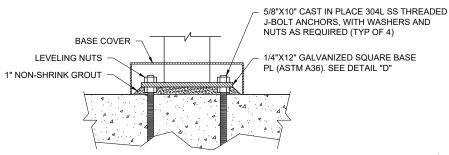
ISOMETRIC VIEW

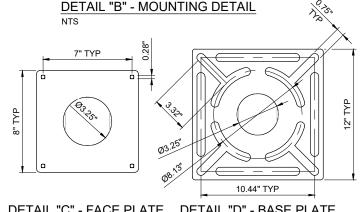
DOUBLE ARM SECURITY CARD READER PEDESTAL

SCALE: 3/4" = 1'-0" E09-10 032425

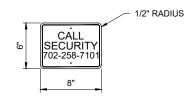


DETAIL "A" - BASE PLATE MOUNTING





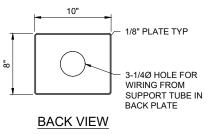
DETAIL "C" - FACE PLATE DETAIL "D" - BASE PLATE



SIGN NOTES:

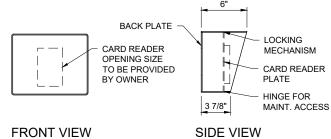
- 1. PROVIDE SECURITY SIGN WITH WHITE BACKGROUND AND 1" BLACK
- 2. FOR LETTERING USE "HIGHWAY GOTHIC C" STYLE.
- SIGN TO BE 60 MIL ALUMINUM WITH BLACK LETTERS, WHITE BAKING, PROTECTIVE GLOSS COATING, AND TO BE SCRATCH RESISTANT.
- 4. SIGN TO HAVE PREPUNCHED HOLES FOR MOUNTING.
- 5. USE STAINLESS STEEL MOUNTING HARDWARE. HARDWARE MUST NOT TOUCH OR DAMAGE WIRING INSIDE THE TUBE.

DETAIL "E" - SIGN



NOTES:

- 1. PLATE TO BE A36 MIN.
- 2. WELDS TO BE 1/8" CONT. FILLET WELDS.



FRONT VIEW

DETAIL "F" - CARD READER HOUSING